scientific reports

Check for updates

OPEN Symptomatic HIV infection and in-hospital outcomes for patients with acute myocardial infarction undergoing percutaneous coronary intervention from national inpatient sample

Mingzhi Cui^{1,4}, Haohong Qi^{1,4}, Ting Zhang², Shixiong Wang¹, Xiao Zhang³, Xiangmei Cao¹, Xueping Ma¹, Hui Huang¹, Ru Yan^{1 \boxtimes}, Shaobin Jia^{1 \boxtimes} & Guangzhi Cong^{1 \boxtimes}

Human immunodeficiency virus (HIV) infection increases the risk of acute myocardial infarction (AMI). However, little is known about its association with in-hospital outcomes and temporal trends in patients with AMI undergoing percutaneous coronary intervention (PCI). We queried patients with AMI who underwent PCI from the National Inpatient Sample Database (2003–2015) and stratified them into three groups: symptomatic, asymptomatic, and HIV-negative. After 1:2 case–control matching (CCM), logistic regression analysis was conducted to determine how HIV infection affected in-hospital outcomes. We also evaluated their recent trends from 2003 to 2015. The total weighted national estimate of 2,191,129 AMI cases included 2,178,995 HIV/AIDS-negative, 4994 asymptomatic, and 7140 symptomatic HIV cases. Symptomatic but not asymptomatic patients with HIV suffered more than triple the in-hospital mortality (adjusted odds ratio (aOR) 3.6, 95% confidence interval (CI) 2.5–5.2), over one-fold incidence of acute kidney injury (aOR 2.6 95% CI 1.9–3.4) and cardiogenic shock risk (aOR 1.9, 95% CI 1.3–2.7), a longer length of hospital stay (beta 1.2, 95% CI 1.0–1.5), and had more procedures (beta 1.3, 95% CI 1.2–1.5). These disparities relating to symptomatic HIV infection persisted from 2003 to 2015. In patients with AMI who underwent PCI, symptomatic HIV infection was associated with higher in-hospital mortality and more severe outcomes.

To date, the human immunodeficiency virus (HIV) has resulted in 40.1 million fatalities worldwide, with an estimated range of 33.6 to 48.6 million¹. With early and influential antiretroviral therapy, HIV transforms from a life-threatening condition to a manageable, chronic illness with an elevated risk of accompanying chronic disorders, mainly cardiovascular diseases (CVDs)². Over the past two decades, the incidence of HIV-related CVDs has increased, resulting in 2.6 million disability-adjusted years annually³. Recent studies have shown a doubling number of patients with HIV who experience acute myocardial infarction (AMI)⁴. Although no clear guidelines exist, there is evidence of treatment bias in patients with HIV hospitalized for AMI⁵. Timely percutaneous coronary intervention (PCI) is currently the recommended reperfusion therapy for AMI⁵. However, a cohort study found that HIV was associated with increased in-hospital mortality in patients with HIV who underwent PCI⁶. Despite these findings, the exact impact of HIV on in-hospital outcomes and temporal trends in patients with HIV undergoing PCI remains unknown.

¹Institute of Medical Sciences, General Hospital of Ningxia Medical University, Yinchuan 750000, Ningxia, China. ²Ningxia University, Yinchuan 750000, Ningxia, China. ³Vanke School of Public Health, Tsinghua University, Beijing, China. ⁴These authors contributed equally: Mingzhi Cui and Haohong Qi. [⊠]email: yanru208@gmail.com; jsbxn@163.com; schatz1898@gmail.com

Although there is a growing focus on reducing the risk of coronary heart disease and promoting primary prevention in patients with HIV, literature on the clinical treatments and outcomes of AMI among these patients remains limited. Clinical trials on AMI have not included patients with HIV, and observational studies have not differentiated between symptomatic and asymptomatic patients with HIV. However, early HIV infection can progress to persistent asymptomatic illness or clinical acquired immunodeficiency syndrome (AIDS)⁷.

Consequently, recommendations based on published clinical studies on AMI may not be directly relevant to HIV-infected individuals. Additionally, the rarity of AIDS makes it difficult to conduct large-scale studies assessing the influence of HIV on PCI outcomes⁸.

We have previously reported that symptomatic HIV infection was associated with worse in-hospital outcomes in patients with a pre-existing peripheral arterial disease requiring vascular intervention⁹. Therefore, in this study, we sought to investigate the impact of symptomatic HIV infection on in-hospital outcomes and temporal trends among patients undergoing PCI using the nationally representative National Inpatient Sample (NIS) from 2003 to 2015.

Methods

Data source

With a national annual weighted estimate of more than 35 million admissions, the NIS database, which was used in this study, is the largest openly accessible inpatient healthcare database in the USA. The NIS collects data from over 1000 participating hospitals on approximately 8 million inpatient stays annually, and includes patient demographics such as age, sex, and race, as well as information on pre-existing conditions, procedures performed, and primary and secondary discharge diagnoses. It has been applied and validated in multiple research studies reporting disease trends and hospital outcomes of medical conditions¹⁰.

Study population

We used the International Classification of Diseases-9th Revision Clinical Classification Software code (100) to search the NIS database from 2003 to 2015 to identify hospitalizations for AMI. We selected patients with a primary diagnosis of AMI undergoing PCI (International Classification of Diseases, Ninth Revision, Clinical Modification [ICD-9-CM] code 410, [ICD-9-PCS] code 00.66, 36.06 and 36.07) and a secondary diagnosis of HIV (ICD-9-CM codes V08 and 042)¹¹⁻¹³. According to the WHO, the four clinical stages of HIV infection are acute HIV infection, asymptomatic HIV infection, symptomatic HIV infection, and AIDS¹⁴. This diagnosis can be accurately identified using the ICD code¹⁵. Overall, we identified the weighted records of 2,191,129 patients with AMI who underwent PCI procedures after excluding records of patients younger than 18 or with missing data or concurrent AIDS-defining diseases during admission. The cohort was further classified as symptomatic HIV, asymptomatic HIV, and HIV-negative. A flowchart of this study is shown in Fig. 1, and Supplementary Table S1 lists the ICD-9 codes employed.

Variable outcomes

The primary outcome of this study was in-hospital mortality rate. Secondary outcomes included bleeding, cardiogenic shock (CS), acute kidney injury (AKI), length of stay, and the number of procedures during hospitalization.

Statistical analysis

All data processing and analyses were carried out according to the NIS database documentation and methodological criteria, which consider the complicated survey design of clustering and stratification and the possibility of sampling bias. Categorical variables are presented as numbers (percentages) and were compared using the chi-square test, while continuous variables were compared using the Student's t-test and are reported as mean or median (interquartile range [IQR]) depending on whether they were normally distributed or not. These were used to compare demographic and comorbidities among patients with AMI, with asymptomatic HIV infection, symptomatic HIV disease/AIDS, and HIV-uninfected.

To reduce bias from the observed covariates, we used a 1:2 CCM between the HIV-infected and uninfected control groups to construct matched cohorts based on age, sex, smoking status, and comorbidities. Multivariate regression analysis was conducted among patients with asymptomatic HIV, symptomatic HIV disease/AIDS, and those without HIV. The model included the following independent variables: age, sex, race, expected primary payment, median household income, smoking status, prior coronary artery bypass graft (CABG), AMI types, and comorbidities. In addition, the temporal dynamics of in-hospital outcomes were compared among the three groups.

The statistical software package R, version 4.2.0 (available at: http://www.R-project. org; R Foundation for Statistical Computing, Vienna, Austria), and Empower-Stats 4.1 (X&Y Solutions, Inc, Boston, Mass, USA) were used for all statistical analysis. All pooled estimates were presented with 95% confidence intervals (CI), and alpha criteria (p < 0.05) was regarded as statistically significant.

Ethical approval

As the database contains deidentified patient information, the study was deemed exempt from the need for Institutional Review Board approval.

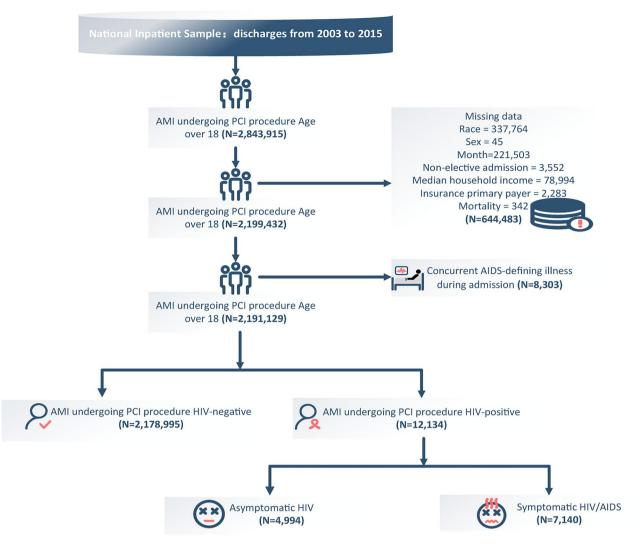


Figure 1. Flow diagram of study population selection. Weighted selection of 2,843,915 patients with AMI undergoing PCI aged over 18 from the National Inpatient Sample database. A total of 2,191,129 patients were selected after excluding missing data and HIV complications. The selected patients were separated into an HIV-negative group of 2,178,995 patients, and an HIV-positive group of 12,134 patients. The HIV-positive group was then separated into a symptomatic HIV/AIDS group of 7,140 patients and an asymptomatic HIV/AIDS group of 4,994 patients.

Results

Study population Of the 2,191,129 patients with AMI who met all the inclusion and exclusion criteria, 12,134 (0.6%) were diagnosed with HIV infection. Among them, 7,140 (58.8%) were HIV-positive but had no history of HIV-related complications, classifying them as having asymptomatic HIV infection. The ICD-9-CM documented the remaining 4,994 patients (41.2%) with symptomatic HIV or AIDS according to the CDC clinical disease classification. The baseline characteristics of the study population before and after 1:2 case–control matching (CCM) are shown in Table 1 and Supplementary Table S4 respectively. Among the three cohorts, the types of acute myocardial

in Table 1 and Supplementary Table S4 respectively. Among the three cohorts, the types of acute myocardial infarction were consistently distributed with the majority being non-ST-segment elevation myocardial infarction (Table 1). We also explored the crude association between different HIV statuses and baseline demographic and clinical characteristics (Supplementary Table S2). Overall, the results of the univariate analyses were consistent with those presented in Table 1.

Primary and secondary outcomes

As shown in Table 2, the symptomatic HIV group had significantly higher in-hospital mortality (5.6%), followed by the no HIV group (2.1%) and the asymptomatic HIV group (0.7%, p < 0.0001). Additionally, patients with AMI in the symptomatic HIV infection group had the highest risk of CS (4.5%), AKI (10.1%), extended hospital stays, and more procedures.

Variable	HIV-negative (n = 2,178,995)	Asymptomatic HIV (n=4,994)	Symptomatic HIV (n = 7,140)	p-value*
Age (years) (survey-weighted mean (95% CI))	63.7 (63.2–64.1)	54.1 (51.4–56.8)	69.3 (67.1–71.5)	< 0.001
Female (%)	33.2 (32.2-34.1)	11.4 (7.1–17.8)	32.6 (23.4-43.4)	< 0.001
Race (%)				< 0.001
Caucasian	79.1 (76.6-81.5)	35.9 (22.2-52.4)	87.8 (84.2–90.7)	
African American	7.0 (6.1–7.9)	25.0 (15.6-37.7)	5.5 (4.0-7.6)	
Hispanic	8.2 (6.2–10.9)	36.0 (14.7-64.7)	3.7 (2.6–5.3)	
Asian or Pacific Islander	1.7 (1.4–2.1)	0.3 (0.1-1.0)	0.8 (0.4–1.5)	
Native American	0.9 (0.5-1.6)	0.10 (0.0-0.7)	0.2 (0.1-0.7)	
Other	3.1 (2.6-3.7)	2.7 (1.4-4.9)	1.9 (1.2-3.0)	
Primary expected payer (%)				0.004
Medicare	42.5 (39.8-45.3)	49.3 (29.2-69.6)	51.0 (39.7-62.1)	
Medicaid	7.3 (6.3-8.5)	11.3 (7.0–17.7)	4.1 (2.9–5.7)	
Private insurance	31.2 (29.5-32.9)	19.9 (12.6-29.9)	15.9 (12.3-20.3)	
Other	19.0 (16.1-22.4)	19.6 (12.3-29.6)	29.1 (16.9-45.3)	
Median household income (%)				0.274
1st quartile	29.0 (25.5-32.8)	42.4 (23.9-63.2)	23.4 (14.8-34.9)	
2nd quartile	26.3 (23.8-29.0)	16.1 (10.1-24.7)	23.2 (15.5-33.1)	
3rd quartile	22.1 (19.8-24.6)	14.1 (8.9–21.6)	24.1 (15.6-35.4)	
4th quartile	22.6 (19.5-26.0)	27.5 (9.8-56.8)	29.3 (20.3-40.3)	
Smoking (%)	42.2 (39.7, 44.7)	54.7 (33.4, 74.4)	37.5 (27.9-48.3)	0.320
Comorbidity (%)				
Previous coronary artery bypass graft	4.6 (4.1–5.2)	1.9 (1.0–3.5)	7.9 (2.5–22.5)	0.346
Hypertension	58.4 (57.6-59.2)	52.2 (31.9-71.8)	61.5 (52.4-69.8)	0.692
Hyperlipidemia	53.9 (51.4-56.3)	64.1 (47.9-77.6)	40.6 (30.6-51.4)	0.029
Diabetes mellitus	31.4 (30.1-32.7)	30.9 (12.7-57.9)	26.3 (18.4-36.2)	0.825
Congestive heart failure	17.6 (16.5–18.8)	9.1 (5.6–14.4)	24.6 (16.0-35.8)	0.021
Chronic obstructive pulmo- nary disease	8.7 (8.2–9.1)	5.2 (3.1-8.5)	30.3 (18.1-46.1)	< 0.001
Weight loss	0.1 (0.1-0.2)	0.2 (0.0-0.8)	0.7 (0.3-1.4)	< 0.001
Chronic kidney disease	10.0 (8.5–11.7)	8.1 (5.0-12.8)	10.6 (8.1–13.8)	0.607
Ischemic stroke	3.5 (2.8-4.4)	2.2 (1.2-3.9)	8.6 (2.4–26.6)	0.143
AMI type (%)				0.241
ST-segment elevation myocar- dial infarction	42.6 (40.6-44.7)	31.8 (19.8-46.8)	47.5 (36.5–58.75)	
Non–ST-segment elevation myocardial infarction	57.4 (55.3–59.4)	68.2 (53.2-80.2)	52.5 (41.3-63.5)	

Table 1. Baseline characteristics of patients with AMI who underwent PCI, grouped by HIV status. *For continuous variables: survey-weighted mean (95% CI); the p-value was determined by survey-weighted linear regression (svyglm). For categorical variables: survey-weighted percentage (95% CI) and the p-value were calculated using the survey-weighted chi-square test (svytable).

Outcomes	HIV-negative (n = 2,178,995)	Asymptomatic HIV (n = 4,994)	Symptomatic HIV (n=7,140)	p-value*
In-hospital mortality (%)	2.1 (1.8–2.4)	0.7 (0.3–1.6)	5.6 (4.1-7.6)	< 0.001
Complications (%)		·	·	
Cardiogenic shock	3.4 (3.1–3.8)	1.6 (0.8–3.0)	4.5 (3.2–6.2)	0.017
Bleeding	3.7 (2.7–5.0)	2.3 (1.3-4.1)	3.3 (2.3-4.8)	0.337
Acute kidney injury	7.9 (7.1–8.8)	5.1 (3.1-8.3)	10.1 (7.7–13.1)	0.066
Length of hospital stay (d)	3.6 (3.5–3.8)	2.8 (2.4–3.3)	5.3 (4.9–5.8)	< 0.001
Number of ICD-9-CM procedures on this discharge	6.9 (6.6-7.2)	6.9 (6.4–7.4)	7.4 (7.1–7.6)	0.038

Table 2. Outcomes of patients with AMI who underwent PCI, grouped by HIV infection status. *For continuous variables: survey-weighted mean (95% CI); the p-value was determined by survey-weighted linear regression (svyglm). For categorical variables, survey-weighted percentage (95% CI) and the p-value were calculated using the survey-weighted chi-square test (svytable).

After 1:2 CCM, adjusting for demographics and comorbidities (Fig. 2), the group of patients with symptomatic HIV/AIDS had a 3.6-fold higher risk of in-hospital mortality compared to HIV-negative patients (aOR 3.6, 95% CI 2.5–5.6), while the asymptomatic HIV group had no significant risk for in-hospital mortality (aOR 1.0, 95% CI 0.4–2.4). Furthermore, symptomatic HIV/AIDS was an independent risk factor for acute kidney failure (aOR 2.6, 95% CI 1.9–3.4) and CS (aOR 1.9, 95% CI 1.3–2.7), whereas asymptomatic HIV infection was not. Moreover, the patients with symptomatic HIV/AIDS had longer length of stay (β 1.2, 95% CI 1.0–1.5) and underwent more than one additional procedure (β 1.30, 95% CI 1.2–1.5) than the HIV-negative patients. Similar tendencies were observed in the non-matching multiple regression equations model (Supplementary Fig. S1). In addition, we found that symptomatic HIV/AIDS was associated with adverse outcomes during hospital stay in different subgroups. (Supplementary Table S3).

Temporal trends of in-hospital outcomes by HIV infection

From 2003–2015, the prevalence of in-hospital mortality in symptomatic patients with HIV/AIDS patients ranged from 1.7% to 15.5%, peaking in 2008. Moreover, it was consistently higher than that in the HIV-negative and asymptomatic HIV groups (Fig. 3a). The prevalence of CS increased from 0.8% in 2003 to 6.6% in 2015 in patients with symptomatic HIV/AIDS, and this was consistently higher than in the asymptomatic HIV and HIV-negative groups (Fig. 3b). There was a downward trend in bleeding in patients with AMI who underwent PCI between 2003 and 2015, with no significantly differences between the three groups (Fig. 3c). The risk of renal injury in patients with symptomatic HIV/AIDS who underwent PCI increased from 4.2% in 2003 to 16.6% in 2015, and this was higher than in the asymptomatic HIV and HIV-negative groups (Fig. 3d).

Discussion

In this study, we evaluated the effects of the HIV infection status on in-hospital outcomes and temporal trends between 2003 and 2015 in patients with AMI who underwent PCI in a nationally representative population. Our significant findings are as follows: (1) patients with symptomatic HIV infection have a higher in-hospital mortality than the HIV-negative cohort; and (2) symptomatic HIV infection was also associated with risk of AKI, CS, longer length of stay, and additional procedures during hospitalization. Our study sheds light on the impact of HIV infection on in-hospital outcomes of patients with AMI who underwent PCI, an area that has not been extensively studied. This study provides evidence that patients with symptomatic HIV infection are at a higher risk of mortality and other adverse outcomes during hospitalization, which can help inform clinical decisionmaking and improve patient outcomes. This study also contributes to the field by highlighting the importance of considering the HIV status when managing patients with AMI who undergo PCI and underscores the need for more research in this area.

Firstly, our results suggest that patients with symptomatic HIV infection are at a higher risk of in-hospital mortality during AMI hospitalization than asymptomatic HIV infection, even though they underwent PCI. Several studies have reported- that HIV-infected patients have an increased risk of developing CVDs and related outcomes, including AMI. HIV infection is associated with chronic inflammation and immune activation, which contribute to the development of CVDs. Furthermore, Singh et al.¹⁶ reported that HIV-infected patients with AMI have a higher in-hospital mortality risk. These patients were less likely to undergo revascularization procedures,

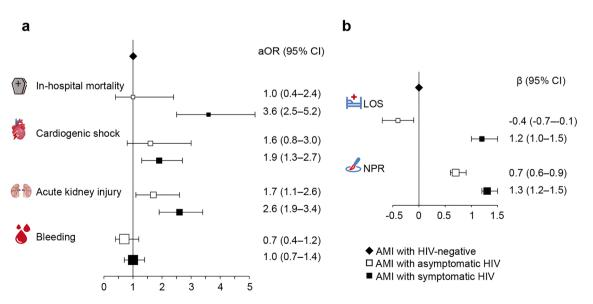


Figure 2. In-hospital mortality and adverse outcomes in 1:2 case–control matching model. (a) Adjusted odd ratios for in-hospital mortality and outcomes. (b) Adjusted β value for length of stay (LOS) and additional procedures during hospitalization (NPR); represented as odds ratio and β value (95% CI). Adjusted for age, sex, race, primary payer, socioeconomic status, smoking, prior coronary artery bypass graft, types of AMI, and comorbidities.

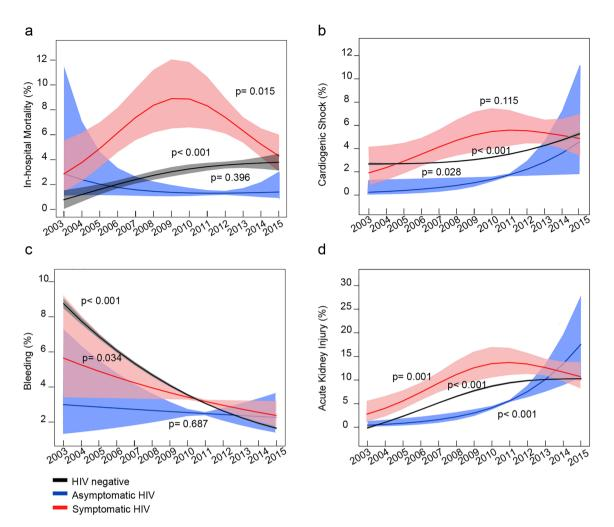
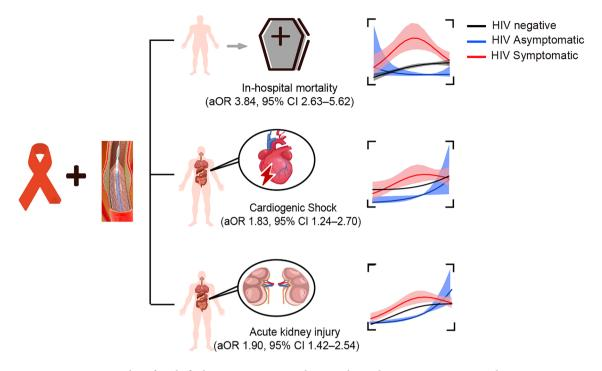


Figure 3. Temporal trend of in-hospital mortality and outcomes. In the symptomatic HIV infection group, there was a fluctuating trend in the risk of in-hospital mortality. However, the risk was still higher than that of the HIV/AIDS-negative group and the asymptomatic HIV/AIDS group. (a) The in-hospital mortality (symptomatic patients with HIV/AIDS:1. 7% in 2003, 15.5% in 2008, compared with 8.6% in 2015) (b) The cardiogenic shock rate (symptomatic patients with HIV/AIDS: 0.8% and 6.6% in 2003–2015) is increasing over time and higher than the HIV/AIDS-negative group and the asymptomatic HIV/AIDS group. (c) The bleeding risk had decreased (symptomatic patients with HIV/AIDS: 5.8% and 3.3% in 2003–2015), and the overall trend is similar to the HIV/AIDS-negative and asymptomatic HIV/AIDS group. (d) The acute renal injury rate had a steady increase (symptomatic patients with HIV/AIDS: 4.2% and 16.6% in 2003–2015) and higher than the HIV/AIDS-negative group and the asymptomatic HIV/AIDS had higher than the HIV/AIDS had be asymptomatic HIV/AIDS group. (d) The acute renal injury rate had a steady increase (symptomatic patients with HIV/AIDS: 4.2% and 16.6% in 2003–2015) and higher than the HIV/AIDS-negative group and the asymptomatic HIV/AIDS group.

such as coronary angiography and PCI, than non-HIV-infected patients with AMI. Another study indicated that treatment bias or difference in in-hospital mortality for HIV-seropositive patients presenting with AMI compared to the general population did not exist based on an analysis of the NIS database from 2010 to 2014¹⁷. However, the study did not distinguish patients with AMI according to their HIV infection status (symptomatic or asymptomatic), which may have contributed to this controversy. Recently, it was reported that despite well-controlled HIV infection, better overall cardiovascular risk profile, and similar PCI procedural metrics, patients with HIV infection still have significantly worse long-term survival following PCI than controls¹⁸. As shown in Table 1, patients with symptomatic HIV infection are different from patients with asymptomatic HIV infection, being older, more likely to be female, having fewer traditional cardiovascular risk factors, but more comorbidities such as heart failure and chronic obstructive pulmonary disease. In addition, the challenges and barriers to HIV care engagement such as access to healthcare, stigma and vulnerability and mental health issues may play a role for the outcomes dispirited between symptomatic and asymptomatic HIV infection¹⁹.

To account for these potential confounders, we distinguished patients according to their HIV infection status and performed a 1:2 CCM and multiple variable logistic regression. Our results suggest that symptomatic HIV infections are associated with higher in-hospital mortality, even in patients who underwent PCI. Interestingly, as shown in Table 1, the population with asymptomatic HIV is much younger and less likely to have comorbidities such as congestive heart failure and chronic obstructive pulmonary disease than HIV-negative individuals. This age and comorbidity difference may explain the lower in-hospital mortality in asymptomatic patients than in the HIV-negative population.



For patients with AMI who undergo PCI, in-hospital outcomes are worse for those with symptomatic HIV infection, compared to those with asymptomatic HIV infection

Figure 4. Graphic of study findings. For patients with AMI who underwent PCI, patients with symptomatic HIV/AIDS have higher in-hospital mortality and rates of cardiac shock and acute kidney injury.

In addition to in-hospital mortality, another important finding of this study was that symptomatic patients are at higher risk of adverse in-hospital outcomes, including CS, AKI, extended hospital stay, and more procedures during the AMI hospitalization. CS²⁰, AKI²¹, and bleeding²² represent the most common and fatal complications associated with PCI. As shown in Table 2, the prevalence of CS, AKI, and bleeding was 4.5% (95% CI 3.2–6.2), 10.1% (95% CI 7.7–13.1), and 3.3% (95% CI 2.3–4.8) respectively in patients with symptomatic HIV infection. For these patients, the risks of CS and AKI were much higher than for patients with asymptomatic HIV infection. Because of the low prevalence of HIV infection, the relationship between HIV infection, CS, AKI, bleeding, extended hospital stays, and additional procedures has rarely been explored. According to the Mechanical Complications of Acute Myocardial Infarction: A Scientific Statement From the American Heart Association²⁰, the risk factors for CS following AMI include older age, female sex, history of heart failure, and chronic kidney disease. In our study, the higher proportion of females and prevalence of AKI in patients with symptomatic HIV infection may have contributed to the higher risk of CS, resulting in higher in-hospital mortality and extended hospital stay. Furthermore, chronic kidney insufficiency in the symptomatic cases occurs in 3.5–48.5%²³, making patients with symptomatic HIV infection, more attention should be paid to monitoring their risk of CS and AKI.

A meta-analysis²⁴ of six studies conducted between 2003 and 2015, including 2268 patients, suggested that after PCI, patients with HIV had similar mortality and major adverse cardiac events to those without HIV infection. However, we noticed a significant gap in the in-hospital outcomes between symptomatic and HIV-negative patients. Our results indicate that in-hospital outcomes disparities related to HIV infection in patients with AMI who underwent PCI persisted from 2003 to 2015. We assume that the limited sample size and potential confounders owing to asymptomatic HIV infection in the meta-analysis may have contributed to this difference. For HIV-negative patients with AMI who underwent PCI, the in-hospital mortality increased slightly annually, which is consistent with three contemporary studies from the USA²⁵, Canada²⁶, and Sweden²⁷. Nevertheless, for symptomatic HIV patients, as shown in Fig. 3, in-hospital mortality and other complications were still worse than for HIV-negative patients and for those with asymptomatic HIV infection, even when PCI was performed. Interestingly, the in-hospital mortality from symptomatic HIV infection with AMI who underwent PCI sharply declined from approximately 8% in 2008 to 4% in 2015, which may have originated from the broad application of new-generation drug-eluting stents¹⁶ and the progress of antiviral therapy. Despite the impact of symptomatic HIV infection on the clinical outcomes of AMI, a Scientific Statement From the American Heart Association²⁸ for people living with HIV provides limited recommendations for evaluating and managing HIV patients during heart attacks. Patients with symptomatic HIV infection are particularly vulnerable to acute myocardial infarction. Therefore, extra attention should be paid to the perioperative management of these vulnerable patients to reduce in-hospital mortality and adverse events.

Strengths and limitations

Our study exploring the effect of HIV infection on patients with AMI undergoing PCI, based on the NIS database, has the largest sample size to date. Based on the stages of HIV infection, patients with AMI were divided into symptomatic and asymptomatic groups to, identify the most vulnerable patients. Furthermore, we excluded patients with HIV complications, including Kaposi's sarcoma, candidiasis, cytomegalovirus, and cryptococcosis, and adopted a 1:2 CCM model to adjust for potential bias, which made our results more reliable. However, our study has some limitations. The NIS is a management database prone to coding and documentation errors. As a time-discrete database related to certain hospitalizations, patients cannot be followed-up for a long time. In addition, some clinical information, including operation details, nursing information, laboratory and imaging results, medications, coronary stent types, and antiviral therapy that may influence in-hospital outcomes were not available.

Conclusion

In patients with AMI who underwent PCI, symptomatic HIV infection was associated with higher in-hospital mortality, AKI, CS, extended hospital stay, and more procedures during hospitalization (Fig. 4). These disparities related to symptomatic HIV infection persisted from 2003 to 2015. More attention should be paid to symptomatic HIV patients with comorbid AMI undergoing PCI procedures.

Data availability

The data supporting the findings of this study are available in the NIS database. The NIS database was purchased by the researchers. The data sources are publicly accessible (https://cdors.ahrq.gov/databases). The raw data supporting the conclusions of this article will be made available by the authors without any reservations. All other supporting data in this study are available from Mingzhi Cui, MD and Guangzhi Cong, PhD upon request.

Received: 8 July 2023; Accepted: 16 April 2024 Published online: 29 April 2024

References:

- 1. UNAIDS. Joint United Nations Programme on HIV and AIDS (UNAIDS). FACT SHEET 2021 Preliminary UNAIDS 2021 Epidemiological Estimates, in GLOBAL HIV STATISTICS. 2021. https://www.unaids.org/en/resources/fact-sheet.
- Masia, M. et al. Decreasing rates of acute myocardial infarction in people living with HIV: a nationwide cohort study in Spain, 2004–2015. HIV Med. https://doi.org/10.1111/hiv.12616 (2018).
- Shah, A. S. V. et al. Global burden of atherosclerotic cardiovascular disease in people living with HIV: Systematic review and meta-analysis. Circulation 138, 1100–1112. https://doi.org/10.1161/CIRCULATIONAHA.117.033369 (2018).
- Triant, V. A., Lee, H., Hadigan, C. & Grinspoon, S. K. Increased acute myocardial infarction rates and cardiovascular risk factors among patients with human immunodeficiency virus disease. J. Clin. Endocrinol. Metab. 92, 2506–2512. https://doi.org/10.1210/ jc.2006-2190 (2007).
- Ibánez, B. et al. ESC Guidelines for the management of acute myocardial infarction in patients presenting with ST-segment elevation. Rev. Esp. Cardiol. (Engl. Ed.) 70(1082), 2017. https://doi.org/10.1016/j.rec.2017.11.010 (2017).
- Singh, V. et al. Coronary revascularization for acute myocardial infarction in the HIV population. J. Interv. Cardiol. 30, 405–414. https://doi.org/10.1111/joic.12433 (2017).
- [Chinese guidelines for diagnosis and treatment of HIV/AIDS (2021 edition)]. Zhonghua Nei Ke Za Zhi 60, 1106-1128, doi:https:// doi.org/10.3760/cma.j.cn112138-20211006-00676 (2021).
- Healthcare Cost and Utilization Project (HCUP). NIS Database Documentation. Rockville, MD: Agency for Healthcare Research and Quality. Available at: https://www.hcupus.ahrq.gov/db/nation/nis/nisdbdocumentation.jsp. Accessed November 1, 2020.
- 9. Tran, L. M., Cong, G., Eslami, M. H., Mailliard, R. B. & Sachdev-Ost, U. Symptomatic human immunodeficiency virus infection is associated with advanced presentation and perioperative mortality in patients undergoing surgery for peripheral arterial disease. *J. Vasc. Surg.* **75**, 1403-1412.e1402. https://doi.org/10.1016/j.jvs.2021.09.034 (2022).
- 10. Desai, R. *et al.* Recreational Marijuana use and acute myocardial infarction: Insights from nationwide inpatient sample in the United States. *Cureus* 9, e1816. https://doi.org/10.7759/cureus.1816 (2017).
- Donnally, C. J. 3rd. *et al.* Inpatient outcomes after elective lumbar spinal fusion for patients with human immunodeficiency virus in the absence of acquired immunodeficiency syndrome. *World Neurosurg.* 116, e913–e920. https://doi.org/10.1016/j.wneu.2018. 05.128 (2018).
- Salihu, H. M. *et al.* Temporal trends and black-white disparity in mortality among hospitalized persons living with HIV in the United States. *Medicine (Baltimore)* 98, e14584. https://doi.org/10.1097/md.000000000014584 (2019).
- 13. Okeke, N. L., Hicks, C. B., McKellar, M. S., Fowler, V. G. Jr. & Federspiel, J. J. History of AIDS in HIV-infected patients is associated with higher in-hospital mortality following admission for acute myocardial infarction and stroke. J. Infect. Dis. 213, 1955–1961. https://doi.org/10.1093/infdis/jiw082 (2016).
- 14. Consolidated Guidelines on the Use of Antiretroviral Drugs for Treating and Preventing HIV Infection: Recommendations for a Public Health Approach. 2nd edition. Geneva: World Health Organization; 2016. ANNEX 10, WHO clinical staging of HIV disease in adults, adolescents and children. Available from: https://www.ncbi.nlm.nih.gov/books/NBK374293/.
- Tran, L. M., Cong, G. Z., Eslami, M. H., Mailliard, R. B. & Sachdev-Ost, U. Symptomatic human immunodeficiency virus infection is associated with advanced presentation and perioperative mortality in patients undergoing surgery for peripheral arterial disease. J. Vasc. Surg. https://doi.org/10.1016/j.jvs.2021.09.034 (2022).
- Singh, V. et al. Coronary revascularization for acute myocardial infarction in the HIV population. J. Intervent. Cardiol. 30, 405–414. https://doi.org/10.1111/joic.12433 (2017).
- Ogunbayo, G. O. *et al.* Treatment bias in management of HIV patients admitted for acute myocardial infarction: does it still exist?. J. Gen. Intern. Med. 35, 57–62. https://doi.org/10.1007/s11606-019-05416-6 (2020).
- Parikh, R. V. et al. Clinical characteristics and outcomes among people living with HIV undergoing percutaneous coronary intervention: Insights from the veterans affairs clinical assessment, reporting, and tracking program. J. Am. Heart Assoc. https://doi. org/10.1161/jaha.122.028082 (2023).
- Bouabida, K., Chaves, B. G. & Anane, E. Challenges and barriers to HIV care engagement and care cascade: Viewpoint. Front. Reprod. Health 5, 1201087. https://doi.org/10.3389/frph.2023.1201087 (2023).
- Damluji, A. A. et al. Mechanical complications of acute myocardial infarction: A scientific statement from the American heart association. Circulation 144, E16–E35. https://doi.org/10.1161/cir.00000000000985 (2021).

- Suva, M. et al. Contrast-induced acute kidney injury and its contemporary prevention. Front. Cardiovasc. Med. https://doi.org/10. 3389/fcvm.2022.1073072 (2022).
- 22. Galli, M. *et al.* Guided versus standard antiplatelet therapy in patients undergoing percutaneous coronary intervention: a systematic review and meta-analysis. *Lancet* **397**, 1470–1483 (2021).
- Naicker, S., Rahmanian, S. & Kopp, J. B. HIV and chronic kidney disease. Clin. Nephrol. 83, 32–38. https://doi.org/10.5414/cnp83 s032 (2015).
- Bundhun, P. K., Pursun, M. & Huang, W.-Q. Does infection with human immunodeficiency virus have any impact on the cardiovascular outcomes following percutaneous coronary intervention? A systematic review and meta-analysis. *BMC Cardiovasc. Disord.* 17, 190. https://doi.org/10.1186/s12872-017-0624-0 (2017).
- 25. Spoon, D. B. et al. Trends in cause of long-term death after percutaneous coronary intervention. Circulation 128, 1286–1294 (2013).
- Tran, D. T. et al. Total and cause-specific mortality after percutaneous coronary intervention: Observations from the Alberta
 provincial project for outcome assessment in coronary heart disease registry. CJC Open 1, 182–189. https://doi.org/10.1016/j.cjco.
 2019.05.003 (2019).
- Fokkema, M. L. et al. Population trends in percutaneous coronary intervention 20-year results from the SCAAR (Swedish coronary angiography and angioplasty registry). J. Am. Coll. Cardiol. 61, 1222–1230. https://doi.org/10.1016/j.jacc.2013.01.007 (2013).
- Feinstein, M. J. et al. Characteristics, prevention, and management of cardiovascular disease in people living with HIV: A scientific statement from the american heart association. Circulation 140, E98–E124. https://doi.org/10.1161/cir.00000000000695 (2019).

Acknowledgements

The authors thank the millions of patients who contributed to the NIS database and the numerous professionals who created it.

Author contributions

S.J. and G.C.: Conception or design of the work, data analysis and interpretation, critical revision of the draft, and final approval of the version to be published. M.C. and H.Q.: data collection and manuscript drafting. X.Z.: DRAFT revision and data analysis. S.W., X.C., X.M., H.H., and R.Y.: data collection and draft revision. T.Z.: data visualization. All the authors contributed to the manuscript and approved the submitted version.

Funding

This work was supported by the Ningxia Natural Science Foundation [Project No. 2018AAC02015], National Natural Science Foundation of China [Project No. 82260086], Natural Science Foundation of Xiamen City [Project No. 82060057], and the Institute of Medical Sciences, General Hospital of Ningxia Medical University, Yinchuan, Ningxia, 750004, China.

Competing interests

The authors declare no competing interests.

Additional information

Supplementary Information The online version contains supplementary material available at https://doi.org/10.1038/s41598-024-59920-9.

Correspondence and requests for materials should be addressed to R.Y., S.J. or G.C.

Reprints and permissions information is available at www.nature.com/reprints.

Publisher's note Springer Nature remains neutral with regard to jurisdictional claims in published maps and institutional affiliations.

Open Access This article is licensed under a Creative Commons Attribution 4.0 International License, which permits use, sharing, adaptation, distribution and reproduction in any medium or format, as long as you give appropriate credit to the original author(s) and the source, provide a link to the Creative Commons licence, and indicate if changes were made. The images or other third party material in this article are included in the article's Creative Commons licence, unless indicated otherwise in a credit line to the material. If material is not included in the article's Creative Commons licence and your intended use is not permitted by statutory regulation or exceeds the permitted use, you will need to obtain permission directly from the copyright holder. To view a copy of this licence, visit http://creativecommons.org/licenses/by/4.0/.

© The Author(s) 2024